




# Portfolio

All work artifacts, images, and materials in this document were created by the digital behaviorist and experience designer: Darren Davenport

By Darren Davenport
Seattle Metropolitan area
Published January 2019



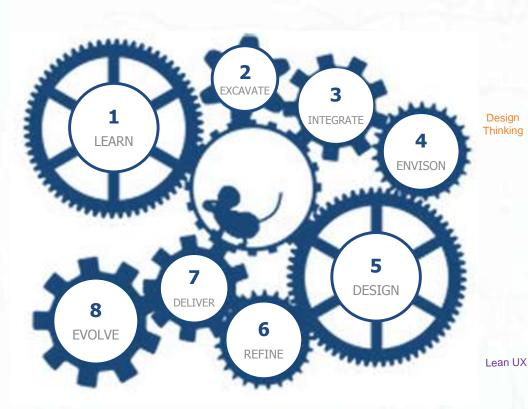


## **SKILLS**

I have a multidisciplinary skill set that integrates creative problem solving, story telling, and behavioral psychology. I'm a critical thinker who can create designs balanced among customer needs, business constraints, and technological realities.

At its heart, my design process relies on a lifelong study of people and understanding what makes them behave as they do. This is the core User Experience design skill I possess.





## **MY PROCESS**

1 Learn. Gain knowledge of users context, technologies, conduct interviews, lead studies, and research competitive products. 2 Excavate. Uncover materials that will aid development of the design: content strategy and inventories, business rules and cases. 3 Integrate. Create user profiles, task flows, user journeys, emotion maps, mental maps, scenarios, and behavioral analysis.

4 Envision. Brainstorm, evaluate, test, and select wireframe concepts to paper prototype for further development. 5 Design. Create, test and evolve the concept wireframes into a full design solution. 6 Refine. Evaluate design solution with stakeholders to obtain feedback and conduct more usability testing on interactive prototypes.

7 **Deliver**. Complete design with build specifications, run sprints, monitor project and produce launch candidate. 8 **Evolve**. Collect feedback, generate new experiments, test new ideas, maintain and update the user experience accordingly.



MY PROCESS - Continued

The goal of my User Experience design process is to find the insights, the patterns, and the nuances of behavior and design decisions that aren't always evident in requirements document, specifications or wireframes.

I accomplish this by utilizing a goal directed design methodology to:

- 1. understand the business reality, setting, needs, and revenue model.
- 2. discover the customer's needs, motivations and what they desire.
- 3. develop a digital solution tailored to both the customers and the business.

My design process ensures the exploration of the user behavior, design problems, and usefulness of a product which ultimately leads to the artifacts found in the following pages of this document. This process is not locked into any software tools-of-the-trade (which I easily learn) as they often change with technological advances. Therefore, I will not comment on the tools used to make the artifacts in this portfolio.

At its heart, my process relies on my lifelong study of people and desire to understand what makes them behave as they do. The artifacts presented in my portfolio are one of two things: either an artifact to communicate or crystallize hours, days, or weeks of research and study or a finished product.

Much of my strategy work is confidential and protected by intellectual property and non-disclosure agreements. But the sample representations found here demonstrate how I work and what I produce. Hopefully they will convince you and your company to consider me for your team.

Artifacts represented in this portfolio...

#### CASE STUDY

- 1. Connecting Point NW
- 2. Russell Investments
- 3. Additional Artifacts

#### TYPES OF DESIGN ARTIFACTS SHOWN

- Personas
- Empathy Maps
- User Journey Maps
- Scenario Maps
- Behavior Maps
- Paper Prototypes
- Wireframes & Sketches
- Mobile Wireframes
- High Fidelity Mockups
- Interaction Designs
- UI Specifications
- Redline Specifications
- Content Strategy
- Content Flows
- Navigation Design
- Competitive Research
- Process / Task Flows
- Production Timelines

Goal Directed Design
Design Process – 2019 Portfolio





## 1 Connecting Point NW

Date: IN PROCESS - Release Date est. Early 2019

Platform: Desktop, iPad, and Smartphone

#### **CHALLENGE**

Develop an end-to-end client experience to support "The Boys From The Projects (book) and drive sales from social media thru the Amazon portal. This is the clients first foray into self publishing.

#### WHAT I DID

- Designed brand identity
- Stakeholder interviews
- Established key audiences
- Conducted competitive research
- Created personas, scenarios & user journeys
- Developed empathy maps and mood boards
- Content strategy & visual design
- Created wireframes: Sketch thru high fidelity
- Spearheaded customer experience design
- Developed low-fidelity wireframe prototypes
- Gorilla usability testing
- Graphic design for all marketing materials
- Developed SEO taxonomy
- Created social media presence.

(Facebook, Instagram, Pinterest)



## SETTING, GOALS, AND OBJECTIVE

**SITE URL**: TheBoysFromTheProjects.com

**SOCIAL URL**: https://www.facebook.com/theboysfromtheprojects

Instagram TBD - Post launch Pinterest TBD - Post launch

AMAZON URL: TBD – Post launch

**OWNER:** Connecting Point Northwest

#### WHAT IS "THE BOYS FROM THE PROJECTS"?

"The Boys From The Projects" is a new book by author Ronald Thompson. His book is due to launch in the early winter of 2019.

#### WHAT ARE THE GOALS OF THE CLIENT EXPERIENCE?


This is an end-to-end experience design to promote the book and drive sales from social media and contacts thru the Amazon portal.

#### WHO ARE THE CUSTOMERS?

**Primary audience:** Men and Women who are avid readers of historical nonfiction **Secondary audience:** Occasional readers who like to read "over-comer" stories

## 1 - Project Overview

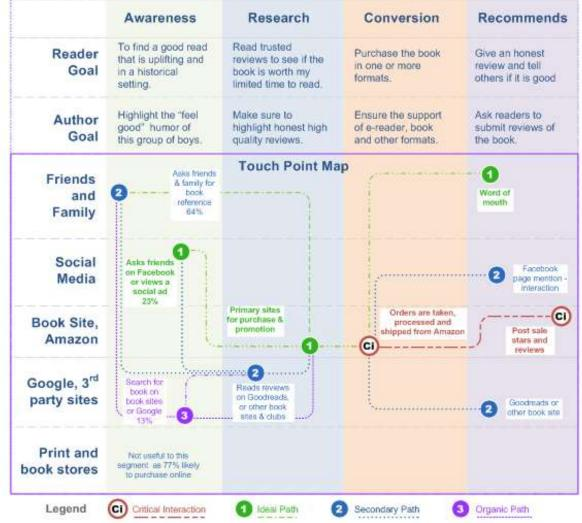




Likes the topic

Needs a good read

#### **Customer Journey Map**



## 1 - Scenario / Journey

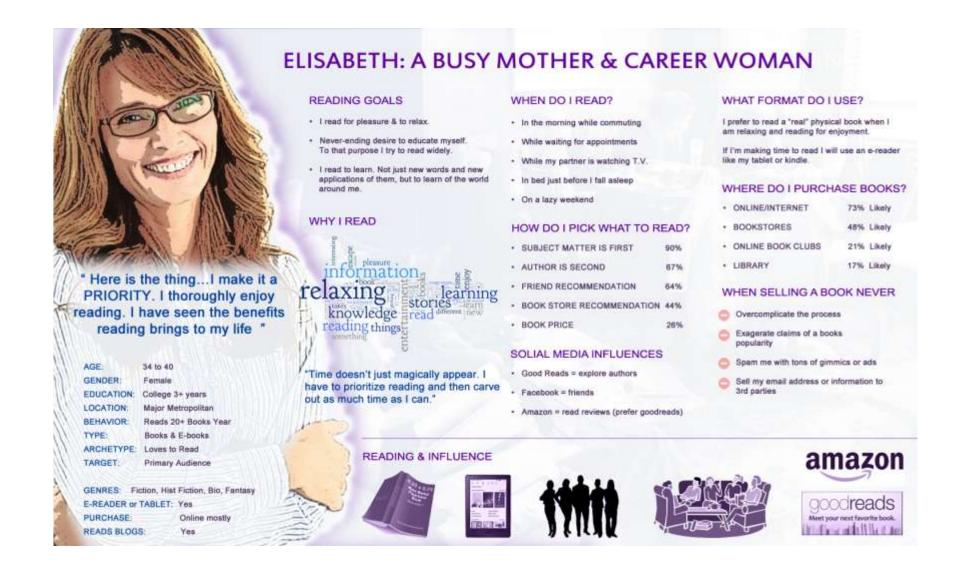
· Go to book page

Purchase online

Write a review

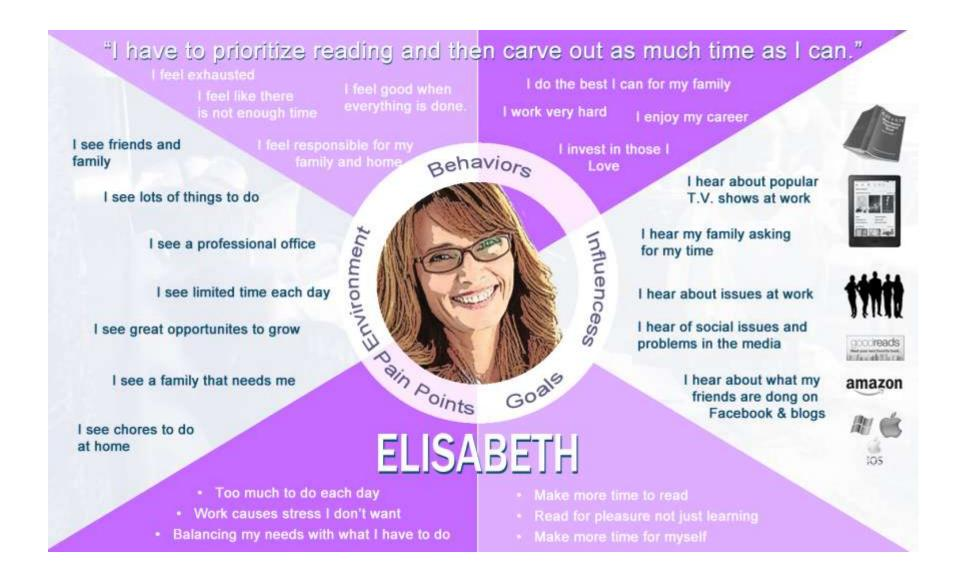
The easiest way to understand behavior is through scenarios, identifying a users goals and needs helps me understand how a user will "flow" thru the experience. This user journey highlights the touch points necessary to purchase the book and leave a review.





### 1 - Persona #1





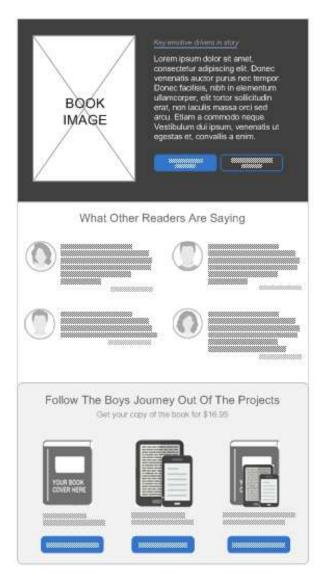


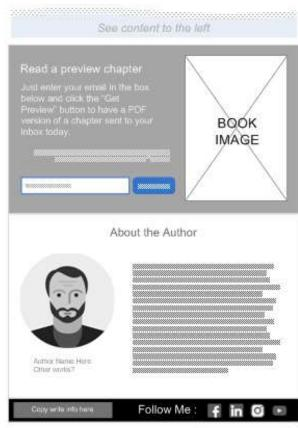


#### 1 - Sketches







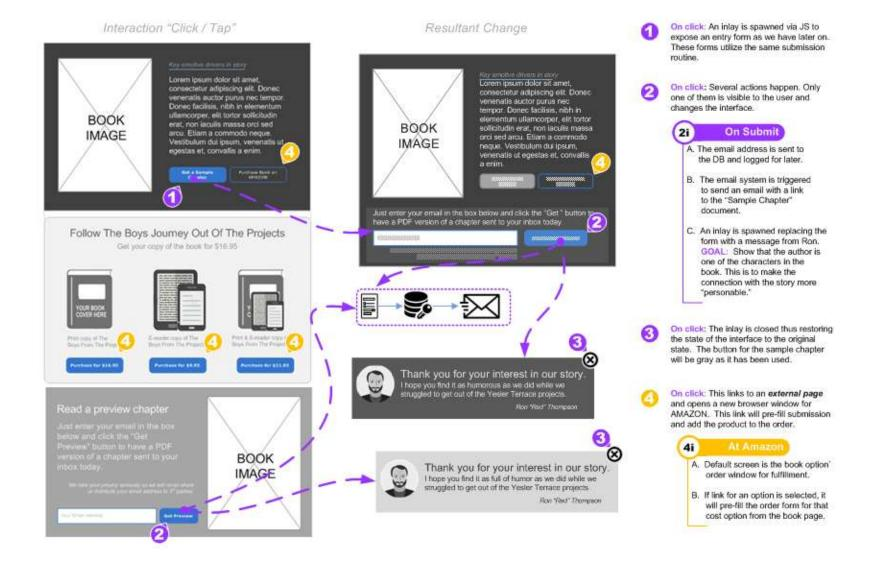


#### 1 - Lo/Fi Wireframes

Case Study – Connecting Point NW

I build Lo-Fi wireframe prototypes as the first step in creating screens; I also use them for user testing and as a reference point for functional specifications while serving to communicate the functionality I am going to build with stakeholders.







#### Parallax Experience Design

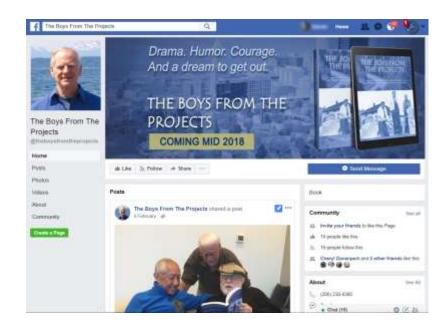


Parallax Experience Design by Screen















A dynamic story that illustrates the of the human spirit over adversity,

criminality and moral depray 규

Beyond the digital space, I also maintain a design style among visual elements that are used in social media, book covers, and marketing materials. This ensures consistency in the overall client experience and brand.

Darren Davenport

By Ron Thompson





## 2 RussellLINK

Date: January 2016

Platform: Desktop & iPad

#### **CHALLENGE**

Redesign an aging CMS driven enterprise website without negatively impacting the current user base while preserving credible, trustworthy and reliable content that provides resources for users and develops Russell's client base.

#### WHAT I DID

- Stakeholder interviews
- Established key audiences
- Conducted competitive research
- Created technical & info graphic personas
- Developed empathy maps
- Content strategy & visual design
- Restructured current IA pathing
- High-fidelity iterative design
- Developed low-fidelity prototypes
- Gorilla & formal usability testing
- Designed site manager dashboards
- Created site maintenance process flows

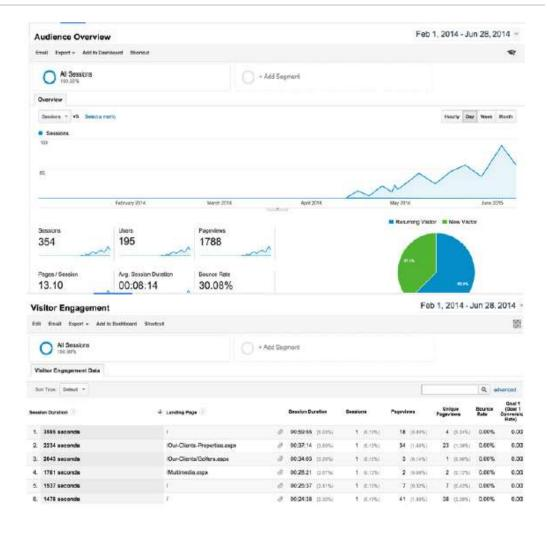
## 2 - RussellLINK Redesign





#### **ACCOMPLISHMENTS**

- 8% traffic increase to product pages in the first quarter indicates a successful repositioning of content
- 4% decline in site traffic during the first quarter in time of great business uncertainty
- Google analytics and click tracking indicates enhanced IA has removed one level in content path
- Low overall bounce rate & healthy average time on site indicates no harm done to existing user base and preservation of new visitor retention
- 27% increase in product page click thru rates



## 2 - Project Outcome

Case Study – Russell Investments

Without credible UX success measurements, we all risk not being able to quantify our success. We are unable to align our efforts to an organization's business objectives and desired outcomes without genuine measurements.



## SETTING GOALS AND OBJECTIVE

**SITE URL:** RussellLINK.com – (pwd protected)

**SITE OWNER:** Russell Investments

#### WHAT IS THE WEBSITE ABOUT?

RussellLINK is a corporate B2B content website showcasing products, services, practice management and the business history as a market leader in mutual funds with 72 years of experience managing the best actively managed mutual funds.

#### WHAT ARE THE GOALS OF THE WEBSITE?

The Goal of the website is to provide credible, trustworthy and reliable content that provides resources for financial professionals and develop Russell's client base.

#### WHO ARE THE USERS OF THE SITE

Primary audience: Financial Professionals and their staff

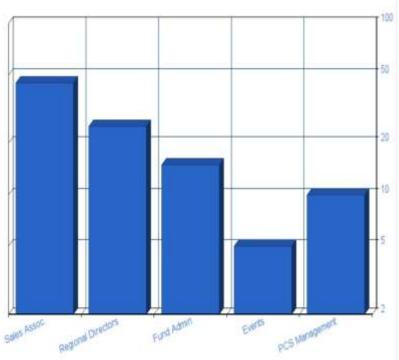
Secondary audience: Russell sales associates

2 - Project Overview

Clear objectives are the focusing lens for use throughout the design process. They spring from the client company's overall business strategy, allowing the goals to remain on point with the strategic initiatives within the company.



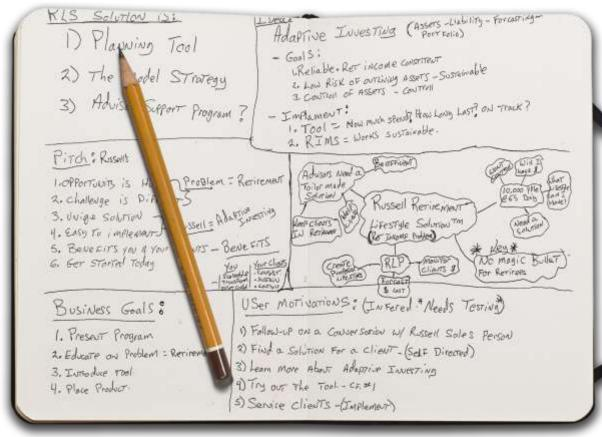
#### Stakeholder Interview Matrix



#### Stakeholder interviews

Sales Associates	45%
Regional Directors	25%
Fund Administration	15%
PCS Management	15%
Events Team	05%

Subset: Interview Notes for RLP Content Section



#### 2 -Interviews

Case Study – Russell Investments

Interviewing the stakeholders helps me identify the right audience for the product and characteristics of study participants. By discovering who the product is for, we can utilize customer behaviors to build the success your business and digital products.





## 2 - Persona & Empathy Case Study - Russell Investments

I create my personas and empathy maps from observations, UX research and stakeholder interviews. I always include social and demographic characteristics, values, needs, desires, goals, habits, expertise, cultural background and motivations.



Persona Infographic for Sales Organization

### I VALUE RELATIONSHIPS

"Advisors chief responsibility is nurturing the relationship with the client"

I am proud of my expertise and high level of financial knowledge. As a self-sufficient entrepreneur, I am highly skilled at building and sustaining relationships.

My philosophy of relationship development centers on connecting with individuals as human beings. My main goals in talking to clients is to understand:

What do you need this money to do
 What other things are you doing with this money

43.3%

of time servicing existing clients

of time developing new clients

### WHAT I DO

#### **Build Trust**

I capture my client meeting notes on paper and carefully store them as a highly valued resource. Connecting emotionally with my clients is as important to me as making money.

#### Use My Expertise

I spend a great deal of time teaching my clients about basic financial concepts and options so that we can better understand each other.

"My favorite success stories are those clients who came in without a clue and after a few years of following my advice are now in good financial shape."

#### Make A Profit

My success and profitability depend on my ability to acquire assets and effectively grow them. In order to accomplish this, I must avoid the appearance of net financial loss or failure.

Accuracy is a golden rule I never break. For me, financial security means profit; profit means freedom.

#### **KEY OBSERVATIONS**

Vendor websites do not play a key role in helping Mark achieve his day-to-day objectives.

Mark does some research online but relies heavily on his Admin Assistants, who 'are on the web all day' and also utilizes proprietary systems.

"If I'm on the computer all day I am not building my business. I need time to talk with key clients."

Mark receives and reviews all client materials (hardcopy) from assistants 1-2 days before client meetings.

His desk contains pictures of his kids, wife, and a "family" daily calendar to show his values.



## STRATEGIC RECOMMENDATIONS

- Leverage deep consumer insights and partner with communicator / builder advisors by providing them with high quality educational materials for their clients.
- Tout unique offering by providing customized Model Strategy Fund reports for advisors' use in client meetings.
- Provide value via key product offerings and diversification of fund types, e.g. private equity funds, commodity funds, etc.
- Do not overcomplicate the issue
- Never hide any details
- Avoid jargon when discussing the market with Mark.



### **INFLUENCES & TECHNOLOGY**





















Mark is a highly growth focused business man.

MARK. Tale of a mid-career client focused communicator

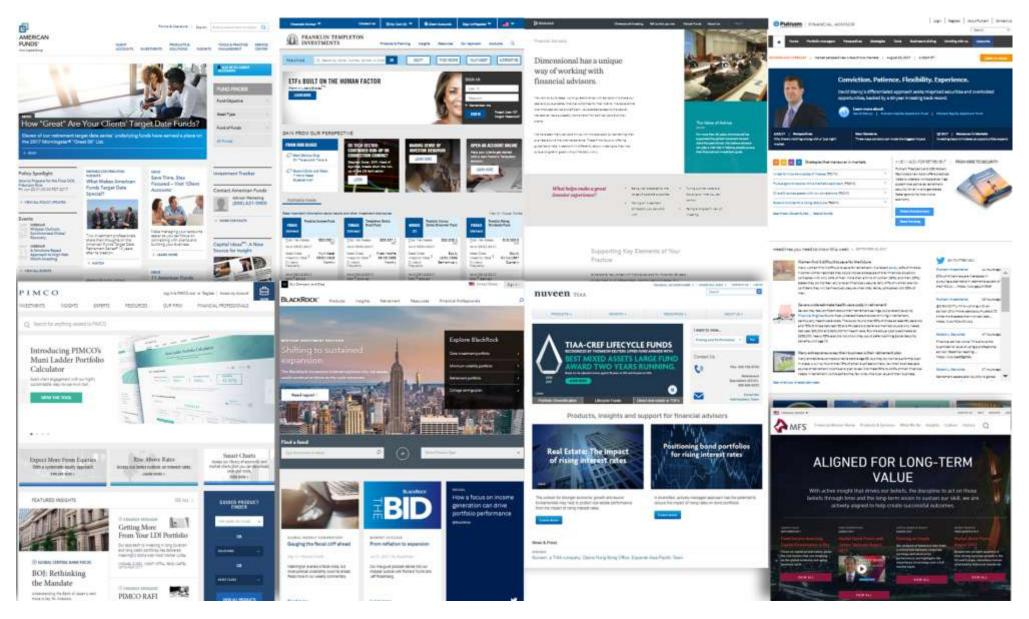
(>8 employees) He approaches his life with rigor, discipline, and thoughtfulness. Has hired a strategic coach to help him and his staff communicate most effectively. "Practice Management" concepts compel to him – always interested in ways to do his job better – to be more efficient, more effective, and utilize his time wisely. Consumes articles on how to better communicate with clients, how to run a family meeting, how to help clients' children see the benefit of financial planning.

## 2 - Persona Infographic

I distill the personas, empathy maps user journeys and other ethnographic data into a more generally consumable "Persona Inforgraphic." The primary audiences are stakeholders, marketers, sales support, general staff and management.



Largest Competitors = Russell Targets



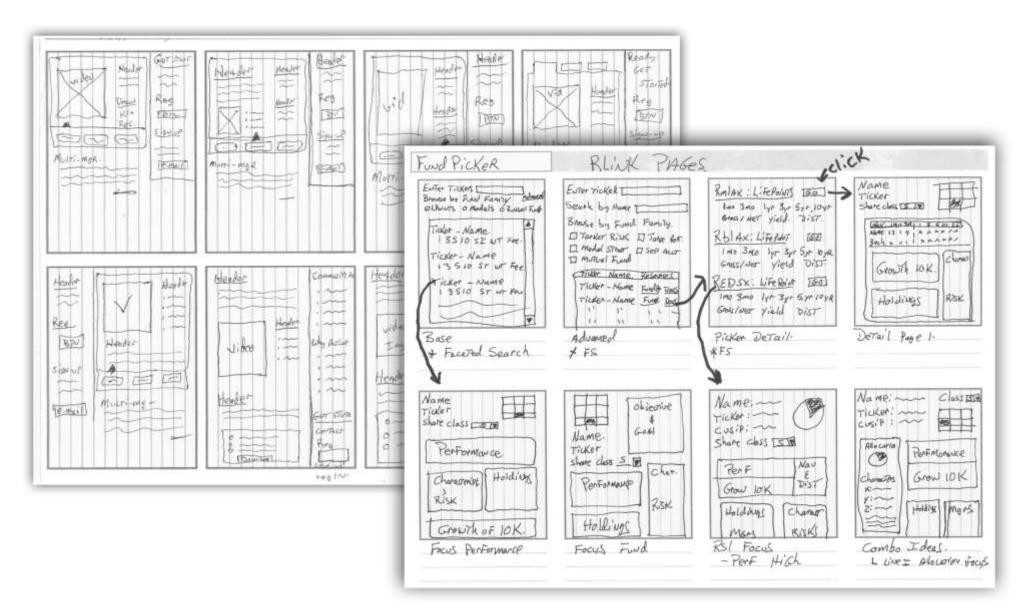
## 2 - Competitive Research

Case Study – Russell Investments

As I review a firm's content and compare it against its digital ecosystem, we will identify and capitalize on gaps and take advantage of trends in your market. This research helps me know what your market looks like.



Paper Prototypes for Solution Design & UI Flow




### 2 - Low-Fi Wireframes

Case Study – Russell Investments

I then use low-fidelity paper prototypes for an early validation of the product approach saving time and making sure I'm not producing wasteful design work. I can easily and efficiently make changes while including users feedback based on further research.



Content logic and various fidelity levels of wireframes for selected content pages

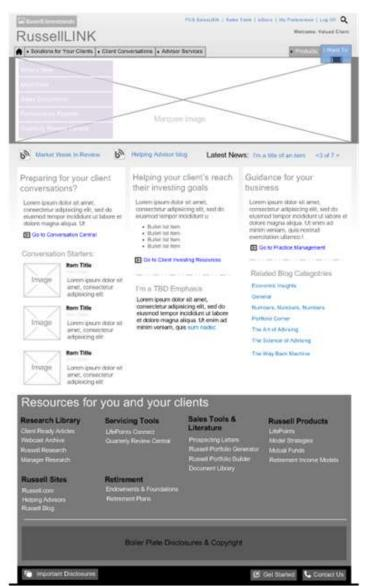


## 2 - Section Wireframes Case Study - Russell Investments

A wireframe specifically focuses on space allocation and prioritization of content, functionalities available, and intended behaviors, it allows you to determine the information hierarchy of the design while making it easier to plan out the user experience.









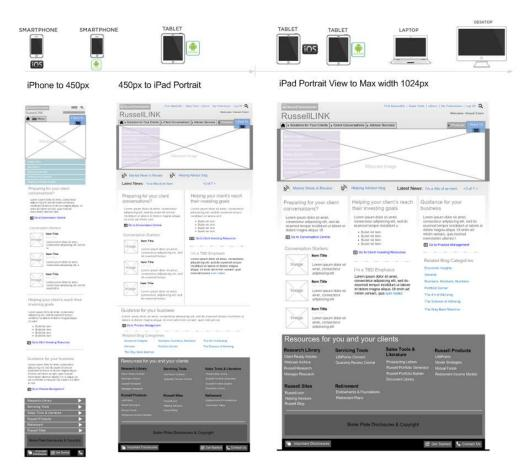
## 2 - Creating Wireframes

Case Study – Russell Investments

I build mid to high fidelity wireframes with fully annotated diagrams as a basis to begin creating screens; I also use them for iterative user testing and as reference points for functional specifications.



Low Fidelity Clickable Prototype: Homepage Responsive Design



Mobile document center functional prototype



## 2 - Functional Prototype

I accelerate any project and reduce the time to market by creating functional web & mobile prototypes. We can gain feedback and iterate on designs before production coding begins. These functional prototypes support UX Research and user testing.





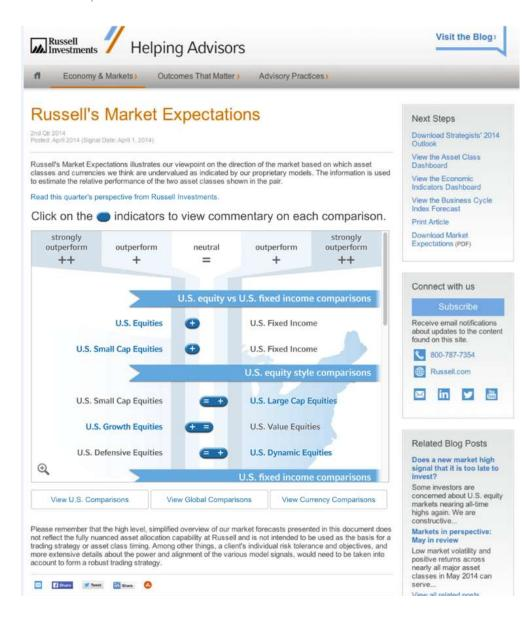
## 2 - Usability Testing Case Study - Russell Investments

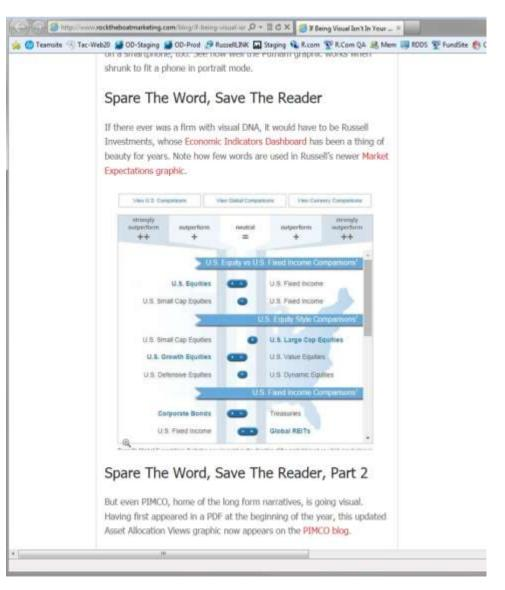
User testing allows us to validate and refine your digital products' concepts, emotional triggers and task flows. I make use of user testing to explore potential solutions during the entire design process to validate our direction throughout the development cycle.



I created the infographic content strategy to simplify the prior textual version.

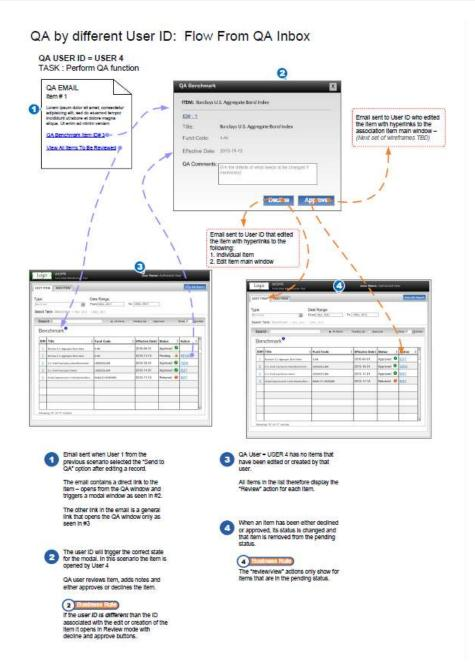
Result of my content strategy - independent blog critique



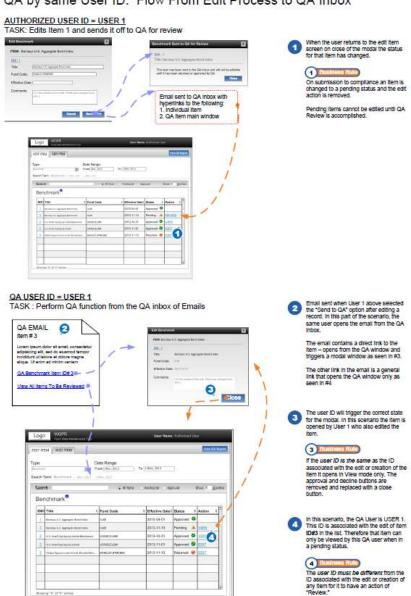


Market expectation piece: I served as the S.M.E. for this project. This final output was the direct result of my content strategy and information architecture.



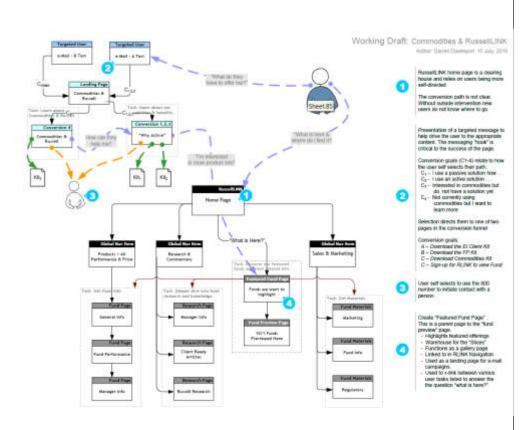


#### QA by same User ID: Flow From Edit Process to QA Inbox



## Additional Artifacts - 3



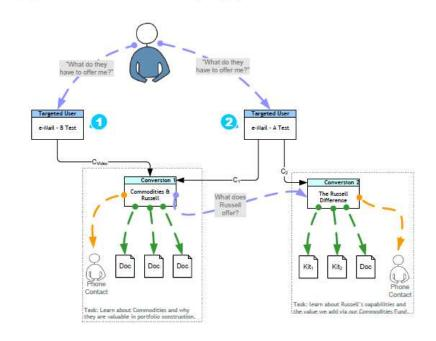


#### Client experience:

Based on an A/B test of e-mail campaign to determine conversion path optimization for later campaigns.

A = Two calls to action that lead directly to a detail page with targeted messaging - C<sub>1</sub> or C<sub>2</sub>.

B = One call to action to view the Video housed on the landing page - C<sub>Video</sub>. Further conversions to details page C<sub>1</sub> & C<sub>2</sub> are user discoverable on this gallery page.



E-Mail conversion goal C-Video is the only action to

C<sub>Video</sub> - Client is interested enough to view a 5 minute video that auto plays on the landing page.

Landing page is a gallery page and relies on users being more self-directed to select further conversion activity by selecting a detail page.

Conversion goals ranked for sales potential:

- A Download the El Client Kit
- B Download the FP Kit
- C Sign-up for RLINK to view Fund

C - Download other materials

Presentation of a targeted message to help drive the user to the appropriate content. The messaging "hook" in the email is critical to the success of the page

Conversion goals (C1-2) relate to how the user self selects

- C1 Not currently using commodities but I want to learn
- C2 I use commodities now and want to see what you have to offer.

Selection directs them to one of two detail pages in the targeted conversion funnel.

Conversion goals ranked for sales potential:

- A Download the El Client Kit
- B Download the FP Kit
- C Download other materials
- C Sign-up for RLINK to view Fund



Campaign strategy design for a new product announcement based on user testing. A/B testing, journey maps, and mental maps. Content touched all sites including our internal sales portal.





